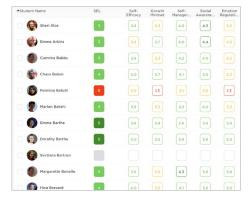


The Leading SEL Solution to Elevate Student Achievement

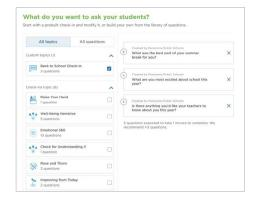
Improve core academic skills, behavior, and attendance with Panorama's research-backed surveys, intervention strategies and tracking, and check-in tools.





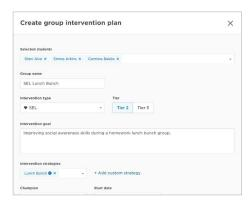
Social-Emotional Learning **Surveys**

Use research-backed surveys to evaluate Tier 1 SEL supports and to identify students in need of Tier 2 and 3 supports across CASEL-aligned competencies, find opportunities for growth, and set goals to drive student outcomes.



Quick, Flexible Check-Ins (Tier 1)

Build engagement and sense of belonging among students by following up on students' survey responses with the versatile check-ins tool. Select check-in questions from a bank of 80+ items or customize content for your specific needs.



Create, Monitor, and Track Interventions (Tier 2 & 3)

Create SEL intervention plans to reach students' academic, behavior, and attendance goals. Progress monitor and report on students' response to SEL interventions. Receive recommendations of the most promising research-based intervention strategies from Playbook, exclusive to Panorama's district partners.



Why choose Panorama for SEL?

Join the school districts and peers who recognize Panorama as the leading solution – based in student voice – to help build mindsets, attitudes, and habits to help students learn in school and thrive in life.







www.panoramaed.com

We've worked with thousands of schools and districts across the country to support the whole child, serving over 15 million students in all 50 states.







